GEORGIA FY 2013 PERFORMANCE AT-A-GLANCE






Total Contracts & Capital\$134,665,303

🕙 Total Jobs Created and Retained......1,201

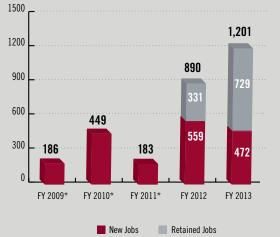
\$134 MILLION IN CONTRACTS AND CAPITAL

Atlanta MBDA Business Center

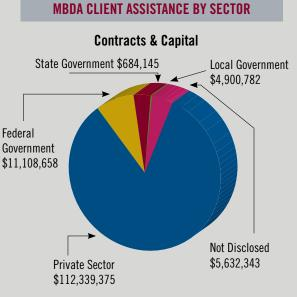
75 5th Street, NW Suite 300 Atlanta, GA 30308 Donna Ennis 404-894-2096 donna.ennis@innovate.gatech.edu



TOTAL JOBS EACH YEAR FY 2009-13



*Jobs retained were not tracked prior to fiscal year 2012.



MBDA CLIENT ASSISTANCE BY INDUSTRY

	VALUE OF TRANSACTIONS
Construction	\$ 97,672,725
Manufacturing	12,672,725
Retail Trade	686,025
Services	23,240,528
Wholesale Trade	366,024

Contracts, capital transactions, and jobs created/retained are verified by MBDA headquarters staff. MBDA performance data is maintained in the Agency's CRM database and was retrieved for this report on December 17, 2013.