## **ILLINOIS** FY 2013 PERFORMANCE AT-A-GLANCE






Total Contracts & Capital ......\$362,256,700 Total Jobs Created and Retained......5.471

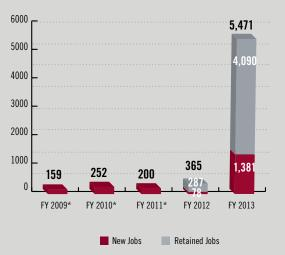
**\$362 MILLION** IN CONTRACTS AND CAPITAL

## **Chicago MBDA Business Center**

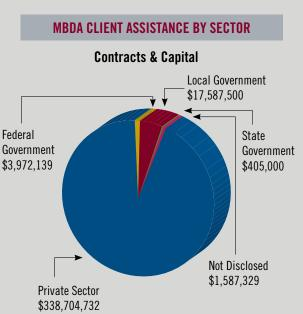
105 West Adams Street Suite 2300 Chicago, IL 60603 Hans Bonner 312-755-2565 hbonner@chicagombdacenter.com



## TOTAL JOBS EACH YEAR FY 2009-13



\*Jobs retained were not tracked prior to fiscal year 2012.



## **MBDA CLIENT ASSISTANCE BY INDUSTRY**

	VALUE OF TRANSACTIONS
Construction	\$ 15,145,940
Manufacturing	52,328,052
Other	65,293,208
Retail Trade	32,700,000
Services	30,952,500
Transportation, Warehousing & Public Utilities	405,000
Wholesale Trade	165,432,000

Contracts, capital transactions, and jobs created/retained are verified by MBDA headquarters staff. MBDA performance data is maintained in the Agency's CRM database and was retrieved for this report on December 17, 2013.