## **INDIANA** FY 2013 PERFORMANCE AT-A-GLANCE

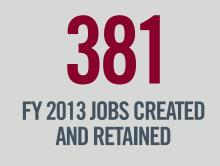




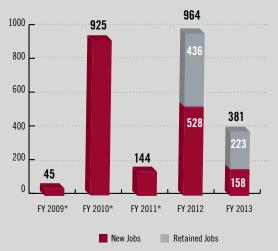
> **\$21 MILLION** IN CONTRACTS AND CAPITAL

## Indianapolis MBDA Business Center

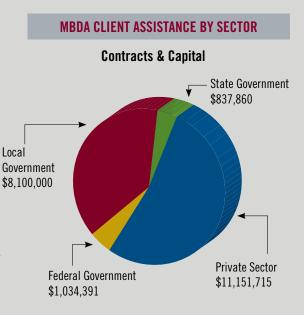
2126 North Meridian Street Suite 110 Indianapolis, IN 46202 James Knight 317-921-2677 jknight@indymbdacenter.com



## TOTAL JOBS EACH YEAR FY 2009-13



\*Jobs retained were not tracked prior to fiscal year 2012.



MIDDA GLIENI ASSISIANGE DI INDUSIKI	
	VALUE OF TRANSACTIONS
Construction	\$ 16,704,799
Finance, Insurance & Real Estate	500,000
Manufacturing	27,283
Retail Trade	3,154,037
Services	737,847

MRDA CLIENT ACCISTANCE BV INDIISTDV

Contracts, capital transactions, and jobs created/retained are verified by MBDA headquarters staff. MBDA performance data is maintained in the Agency's CRM database and was retrieved for this report on December 17, 2013.