ALABAMA FY 2013 PERFORMANCE AT-A-GLANCE





	Total	Contracts	&	Capital	\$640,	027	,834
--	-------	-----------	---	---------	--------	-----	------

Total Jobs Created and Retained......653

\$640 MILLION

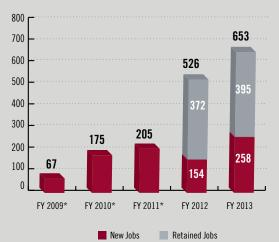
IN CONTRACTS AND CAPITAL

Mobile MBDA Business Center

450-A Government Street Mobile, AL 36602 Pamela Ramos 251-433-2250 pramos@mobilembdacenter.com

653 FY 2013 JOBS CREATED AND RETAINED

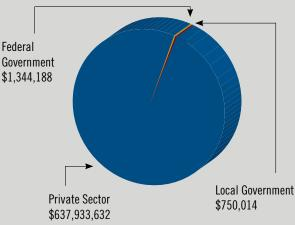
TOTAL JOBS FY 2009-13



*Jobs retained were not tracked prior to fiscal year 2012.

MBDA CLIENT ASSISTANCE BY SECTOR

Contracts & Capital



MBDA CLIENT ASSISTANCE BY INDUSTRY

VALUE OF

	TRANSACTIONS
Construction	\$ 23,978,316
Manufacturing	585,500,000
Services	33,549,518







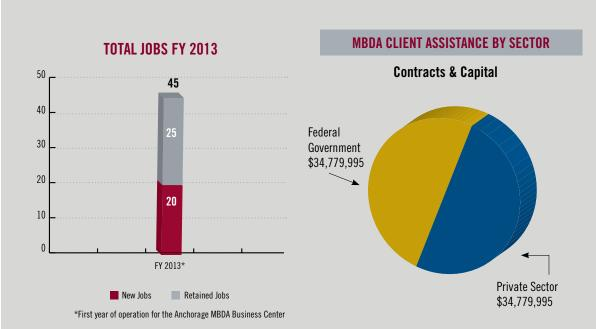
Total Contracts & Capital	\$69,559,990
Total Jobs Created and Retained	45

\$69 MILLION

IN CONTRACTS AND CAPITAL

Anchorage MBDA Business Center

4500 Diplomacy Drive Suite 202 Anchorage, AK 99508 Nolan Klouda 907-786-5458 nfklouda@uaa.alaska.edu



MBDA CLIENT ASSISTANCE BY INDUSTRY

VALUE OF TRANSACTIONS

Construction \$69,559,990

ARIZONAFY 2013 PERFORMANCE AT-A-GLANCE





Total Contracts & Capital\$587,397	,888
------------------------------------	------

Total Jobs Created and Retained......1,999

\$587 MILLION

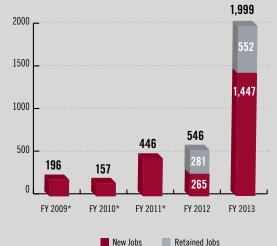
IN CONTRACTS AND CAPITAL

Phoenix MBDA Business Center

225 East Osborn Road Suite 202 Phoenix, AZ 85012 Alika Kumar 602-294-6087 alika@phoenixmbdacenter.com

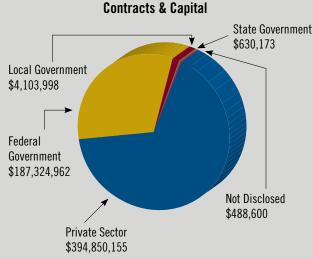
1,999 FY 2013 JOBS CREATED AND RETAINED

TOTAL JOBS EACH YEAR FY 2009-13



*Jobs retained were not tracked prior to fiscal year 2012.

MBDA CLIENT ASSISTANCE BY SECTOR



MBDA CLIENT ASSISTANCE BY INDUSTRY

	VALUE OF Transactions
Construction	\$ 33,768,708
Manufacturing	10,410,419
Services	542,967,363
Agriculture	251,398

CALIFORNIA

FY 2013 PERFORMANCE AT-A-GLANCE





Total Contracts & Capital	\$529,449,160
Fresno	\$117,626,045
Los Angeles	\$85,516,301
Riverside	\$202,398,569
San Francisco**	N/ <i>F</i>
San Jose	\$123,908,244
Total Jobs Created and Reta	ained 3,025
Fresno	1,653
Los Angeles	618
Riverside	275
Can Francisco**	NI//

29 MILLION IN CONTRACTS AND CAPITAL

Fresno MBDA Business Center

5067 N. Mariposa Street, Suite 105 Fresno, CA 93710 David Mendoza 559-354-6795 dmendoza@fresnombdacenter.com

Los Angeles MBDA Business Center

3716 South Hope Street, Suite 341 Los Angeles, CA 90089 Sergio Gascon 213-821-2541 sgascon@usc.edu

Riverside MBDA Business Center

25186 Hancock Avenue. Suite 220 Murrieta, CA 92562 Daniel Sieu 951-698-7529 dan.sieu@riversidembdacenter.com

San Francisco MBDA Business Center

555 Montgomery Street San Francisco, CA 94111 Nora Li 415-704-7415 nli@sanfranciscombdacenter.com

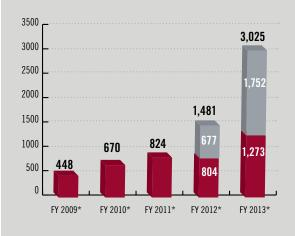
San Jose MBDA Business Center

3031 Tischway, Suite 80 San Jose, CA 95128 Alejandro Serrudo 408-998-8058 aserrudo@sanjosembdacenter.com

Contracts, capital transactions, and jobs created/retained are verified by MBDA headquarters staff. MBDA performance data is maintained in the Agency's CRM database and was retrieved for this report on December 17, 2013.

3,025 **FY 2013 JOBS CREATED** AND RETAINED

TOTAL JOBS EACH YEAR FY 2009-13

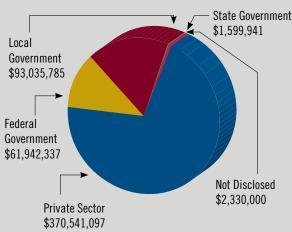


*Jobs retained were not tracked prior to FY 2012.

Retained Jobs

MBDA CLIENT ASSISTANCE BY SECTOR

Contracts & Capital



MBDA CLIENT ASSISTANCE BY INDUSTRY

	VALUE OF TRANSACTIONS
Construction	\$ 227,156,129
Finance, Insurance	557,033
& Real Estate	
Manufacturing	201,372,787
Retail Trade	1,324,363
Services	65,049,477
Transportation, Warehousing & Public Utilities	970,950

33.068.421

Whoesale Trade

^{**}Center opened during the last month of FY 2013

COLORADOFY 2013 PERFORMANCE AT-A-GLANCE





	Total	Contracts	&	Capital	\$	170	,025,2	77
--	-------	-----------	---	---------	----	-----	--------	----

Total Jobs Created and Retained......2,179

\$170 MILLION

IN CONTRACTS AND CAPITAL

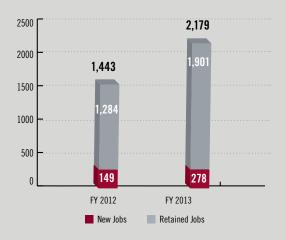
Denver MBDA Business Center

1445 Market Street Suite 310 Denver, CO 80202 Helena Haynes-Carter 303-623-3105

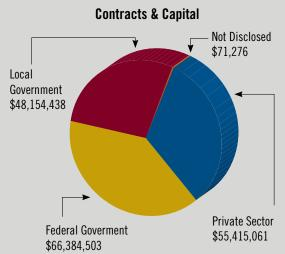
hhaynescarter@denvermbdacenter.com

2,179
FY 2013 JOBS CREATED AND RETAINED

TOTAL JOBS EACH YEAR FY 2012-13



MBDA CLIENT ASSISTANCE BY SECTOR



MBDA CLIENT ASSISTANCE BY INDUSTRY

	VALUE OF TRANSACTIONS
Construction	\$ 154,584,330
Retail Trade	8,000
Services	7,564,892
Wholesale Trade	7,868,055

DISTRICT OF COLUMBIA

FY 2013 PERFORMANCE AT-A-GLANCE





MBDA Federal Procurement Center

1101 Pennsylvania Avenue, NW 6th Floor Washington, DC 20004 Joe Grabenstein 202-737-0877 joeg@mbdacontracts.com

Capitol MBDA Business Center

1611 Connecticut Avenue, NW Suite 200 Washington, DC 20009 Dennis Smith 202-827-8487 dsmith@ncrmbc.com

Washington DC MBDA Business Center

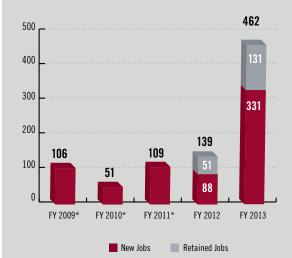
727 15th Street, NW Suite 900 Washington, DC 20005 Michael Bing 202-464-2298 mbing@dcmbdacenter.com

Contracts, capital transactions, and jobs created/retained are verified by MBDA headquarters staff. MBDA performance data is maintained in the Agency's CRM database and was retrieved for this report on December 17, 2013.

462

FY 2013 JOBS CREATED AND RETAINED

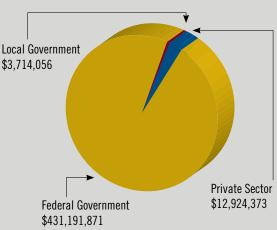
TOTAL JOBS EACH YEAR FY 2009-13



^{*}Jobs retained were not tracked prior to FY 2012.

MBDA CLIENT ASSISTANCE BY SECTOR

Contracts & Capital



MBDA CLIENT ASSISTANCE BY INDUSTRY

VALUE OF

	TRANSACTIONS
Manufacturing	\$ 411,176,456
Retail Trade	11,443,535
Services	21,910,301
Transportation, Warehousing & Public Utilities	3,300,007

^{**}Center opened during the last month of FY 2013.

FLORIDAFY 2013 PERFORMANCE AT-A-GLANCE





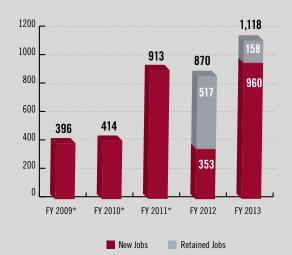
Miami MBDA Business Center

970 South West, 1st Street Suite 405 Miami, FL 33130 Jorge Iglesias 786-316-0888 jorge@mbdabusinesscenterfl.org

Orlando MBDA Business Center

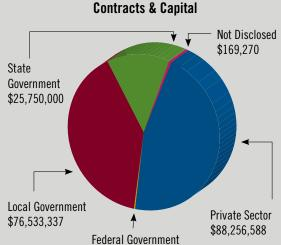
7453 Brokerage Drive Suite A Orlando, FL 32809 Nancy Lee Straw 407-404-6719 nancylee@fmsdc.org 1,118
FY 2013 JOBS CREATED AND RETAINED

TOTAL JOBS EACH YEAR FY 2009-13



*Jobs retained were not tracked prior to fiscal year 2012.

MBDA CLIENT ASSISTANCE BY SECTOR



MBDA CLIENT ASSISTANCE BY INDUSTRY

VALUE OF

TRANSACTIONS

\$1,095

Construction	\$ 83,413,646
Finance, Insurance & Real Estate	1,026,000
Services	106,270,644

GEORGIAFY 2013 PERFORMANCE AT-A-GLANCE





Total	Contracts	&	Capital	\$134	,665,	303

Total Jobs Created and Retained......1,201

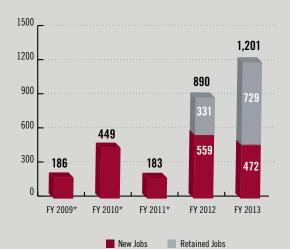
\$134 MILLION

IN CONTRACTS AND CAPITAL

Atlanta MBDA Business Center

75 5th Street, NW Suite 300 Atlanta, GA 30308 Donna Ennis 404-894-2096 donna.ennis@innovate.gatech.edu 1,201
FY 2013 JOBS CREATED AND RETAINED

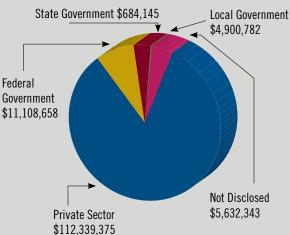
TOTAL JOBS EACH YEAR FY 2009-13



*Jobs retained were not tracked prior to fiscal year 2012.

MBDA CLIENT ASSISTANCE BY SECTOR

Contracts & Capital



MBDA CLIENT ASSISTANCE BY INDUSTRY

VALUE OF

	TRANSACTIONS
Construction	\$ 97,672,725
Manufacturing	12,672,725
Retail Trade	686,025
Services	23,240,528
Wholesale Trade	366,024







	Total	Contracts	&	Capital	\$ 172,	132,	220
_							

Total Jobs Created and Retained......315

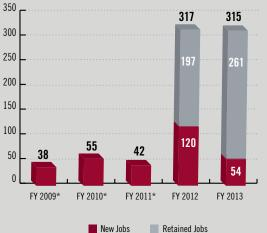
\$172 MILLION

IN CONTRACTS AND CAPITAL

Honolulu MBDA Business Center

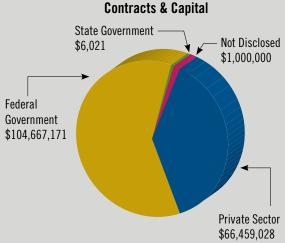
2404 Maile Way, A414b Honolulu, HI 96822 Dana Hauanio 808-956-0850 dhauanio@honolulu-mbdc.org 315
FY 2013 JOBS CREATED AND RETAINED

TOTAL JOBS EACH YEAR FY 2009-13



*Jobs retained were not tracked prior to fiscal year 2012.

MBDA CLIENT ASSISTANCE BY SECTOR



MBDA CLIENT ASSISTANCE BY INDUSTRY

	IRANSACTIONS
Construction	\$ 169,707,680
Services	2,424,539

VALUE OF

ILLINOIS FY 2013 PERFORMANCE AT-A-GLANCE





Total Contracts & Capital\$362,256,7	00
--------------------------------------	----

Total Jobs Created and Retained.............5,471

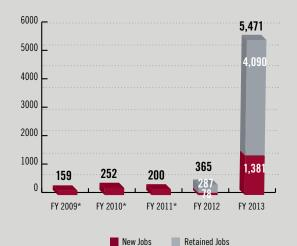
\$362 MILLION

IN CONTRACTS AND CAPITAL

Chicago MBDA Business Center

105 West Adams Street Suite 2300 Chicago, IL 60603 Hans Bonner 312-755-2565 hbonner@chicagombdacenter.com 5,471
FY 2013 JOBS CREATED AND RETAINED

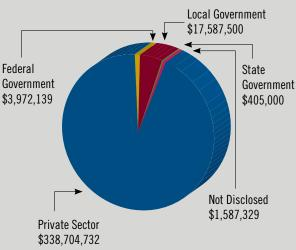
TOTAL JOBS EACH YEAR FY 2009-13



*Jobs retained were not tracked prior to fiscal year 2012.

MBDA CLIENT ASSISTANCE BY SECTOR

Contracts & Capital



MBDA CLIENT ASSISTANCE BY INDUSTRY

VALUE	OF
TRANSACTIO	INS

165,432,000

Construction	\$ 15,145,940
Manufacturing	52,328,052
Other	65,293,208
Retail Trade	32,700,000
Services	30,952,500
Transportation, Warehousing & Public Utilities	405,000

Wholesale Trade







Total	Contracts &	Capital.		\$21,12	3,966
Total	Jobs Created	I and Re	tained		381

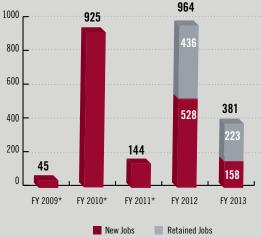
\$21 MILLION

IN CONTRACTS AND CAPITAL

Indianapolis MBDA Business Center

2126 North Meridian Street Suite 110 Indianapolis, IN 46202 James Knight 317-921-2677 jknight@indymbdacenter.com 381
FY 2013 JOBS CREATED AND RETAINED

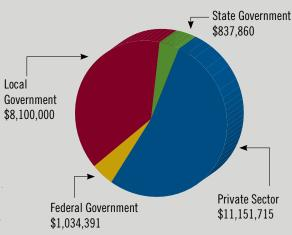
TOTAL JOBS EACH YEAR FY 2009-13



*Jobs retained were not tracked prior to fiscal year 2012.

MBDA CLIENT ASSISTANCE BY SECTOR

Contracts & Capital



MBDA CLIENT ASSISTANCE BY INDUSTRY

VALUE OF TRANSACTIONS
\$ 16,704,799
500,000
27,283
3,154,037
737,847

LOUISIANA FY 2013 PERFORMANCE AT-A-GLANCE





Total	Contracts &	Capital		\$104,0	47,0	84
Total	Jobs Created	and Re	tained		1.3	63

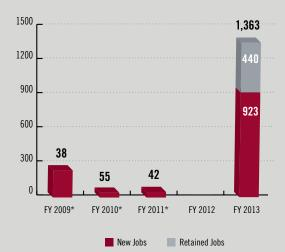
\$104 MILLION

IN CONTRACTS AND CAPITAL

New Orleans MBDA Business Center

400 Poydras Street Suite 1965 New Orleans, LA 70130 Alvin-O Williams 504-293-0407 awilliams@lambc.org 1,363
FY 2013 JOBS CREATED AND RETAINED

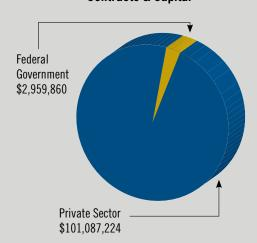
TOTAL JOBS EACH YEAR FY 2009-13



*Jobs retained were not tracked prior to fiscal year 2012.

MBDA CLIENT ASSISTANCE BY SECTOR

Contracts & Capital



MBDA CLIENT ASSISTANCE BY INDUSTRY

	VALUE OF TRANSACTIONS
Construction	\$ 17,959,860
Manufacturing	1,000,000
Services	637,224
Transportation, Warehousing & Public Utilities	84,450,000

MASSACHUSETTS FY 2013 PERFORMANCE AT-A-GLANCE





Total	Contracts	&	Capital	\$44,367,052
Total	Inhs Craat	٠۵٢	l and Retained	310

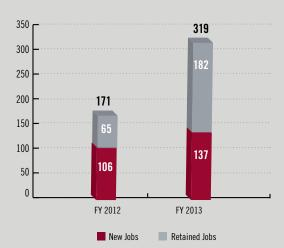
\$44 MILLION

IN CONTRACTS AND CAPITAL

Boston MBDA Business Center

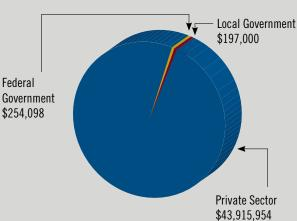
100 Huntington Avenue, Copley Place Boston, MA 02116 Warren Bacon 617-986-6366 wbacon@bostonmbdacenter.com 319
FY 2013 JOBS CREATED AND RETAINED

TOTAL JOBS EACH YEAR FY 2012-13



MBDA CLIENT ASSISTANCE BY SECTOR

Contracts & Capital



MBDA CLIENT ASSISTANCE BY INDUSTRY

	VALUE OF TRANSACTIONS
Construction	\$ 19,817,595
Manufacturing	1,109,261
Services	10,965,196
Transportation, Warehousing & Public Utilities	275,000
Wholesale Trade	12,200,000

MICHIGAN FY 2013 PERFORMANCE AT-A-GLANCE





Total	Contracts &	Capita	l	\$95,912	2,047
Total	Johs Create	d and R	etained		.812

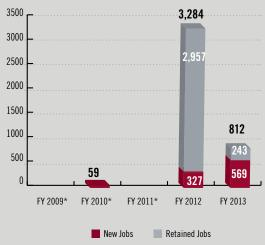
\$95 MILLION

IN CONTRACTS AND CAPITAL

Detroit MBDA Business Center

100 River Place Suite 300 Detroit, MI 48207 Diane Lee 313-873-3200, Ext. 104 dlee@detroitmbdacenter.com 812
FY 2013 JOBS CREATED AND RETAINED

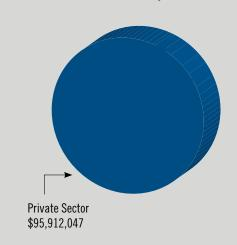
TOTAL JOBS EACH YEAR FY 2009-13



*Jobs retained were not tracked prior to fiscal year 2012.

MBDA CLIENT ASSISTANCE BY SECTOR

Contracts & Capital



MBDA CLIENT ASSISTANCE BY INDUSTRY

	TRANSACTIONS
Construction	\$ 3,700,000
Finance, Insurance & Real Estate	226,657
Manufacturing	65,300,000
Retail Trade	200
Services	14,150,190
Transportation, Warehousing & Public Utilities	535,000
Wholesale Trade	12,000,000

MINNESOTA FY 2013 PERFORMANCE AT-A-GLANCE





Total	Contracts	&	Capital	.\$103	,086,	808

Total Jobs Created and Retained......745

\$103 MILLION

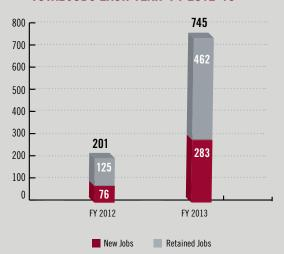
IN CONTRACTS AND CAPITAL

Minneapolis MBDA Business Center

250 Second Avenue South Suite 106 Minneapolis, MN 55401 George Jacobson 612-259-6590 gjacobson@meda.net

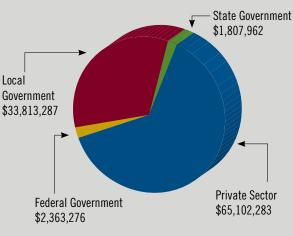
745 FY 2013 JOBS CREATED AND RETAINED

TOTAL JOBS EACH YEAR FY 2012-13



MBDA CLIENT ASSISTANCE BY SECTOR

Contracts & Capital



MBDA CLIENT ASSISTANCE BY INDUSTRY

	TRANSACTIONS
Construction	\$ 73,903,198
Manufacturing	578,000
Services	25,267,170
Transportation, Warehousing & Public Utilities	3,338,440

MISSOURI FY 2013 PERFORMANCE AT-A-GLANCE





Total	Contracts	&	Capital	.\$14,026,328
Total	Inhe Creat	Δ.	l and Retained	1/12

\$14 MILLION

IN CONTRACTS AND CAPITAL

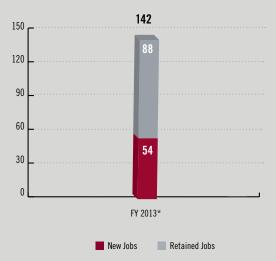
St. Louis MBDA Business Center 308 North 21st Street Suite 701

St. Louis, MO 63103 Charles Henson 314-241-1143

chenson@stlouismbdacenter.com

142
FY 2013 JOBS CREATED AND RETAINED

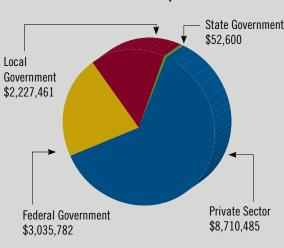
TOTAL JOBS FY 2013



^{*}First year of operation for the St. Louis MBDA Business Center.

MBDA CLIENT ASSISTANCE BY SECTOR

Contracts & Capital



MBDA CLIENT ASSISTANCE BY INDUSTRY

VALUE OF

	TRANSACTIONS
Construction	\$ 7,585,645
Services	3,890,684
Wholesale Trade	2,550,000

NEW MEXICOFY 2013 PERFORMANCE AT-A-GLANCE





Albuquerque MBDA Business Center

718 Central Avenue, SW Albuquerque, NM 87102 Anna Muller 505-843-7114 info@nedainc.net

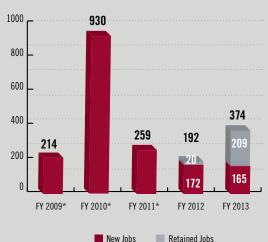
Santa Fe MBDA Business Center

Wendell Chino Building 1220 South Saint Francis Drive 2nd Floor Santa Fe, NM 87505 Ted Pedro 505-243-6775 tedpedro@nmnabec.org

Contracts, capital transactions, and jobs created/retained are verified by MBDA headquarters staff. MBDA performance data is maintained in the Agency's CRM database and was retrieved for this report on December 17, 2013. 374

FY 2013 JOBS CREATED AND RETAINED

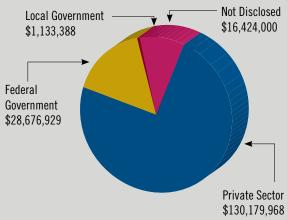
TOTAL JOBS EACH YEAR FY 2009-13



*Jobs retained were not tracked prior to fiscal year 2012.

MBDA CLIENT ASSISTANCE BY SECTOR

Contracts & Capital



MBDA CLIENT ASSISTANCE BY INDUSTRY

	VALUE OF TRANSACTIONS
Construction	\$ 154,799,946
Finance, Insurance & Real Estate	70,000
Manufacturing	8,093,578
Retail Trade	756,452
Services	11,576,079
Transportation, Warehousing & Public Utilities	1,064,700
Wholesale Trade	53,531







Total Contracts & Capital	.\$42,208,700
Total Jobs Created and Retained	217

\$42 MILLION

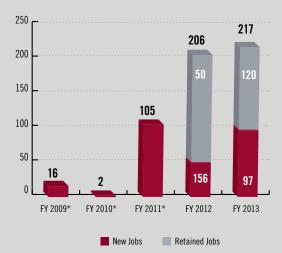
IN CONTRACTS AND CAPITAL

Las Vegas MBDA Business Center 626 South Ninth Street

626 South Ninth Street
Las Vegas, NV 89101
Ernest Fountain
702-382-9522
ernest.fountain@lasvegasmbdacenter.com

217
FY 2013 JOBS CREATED AND RETAINED

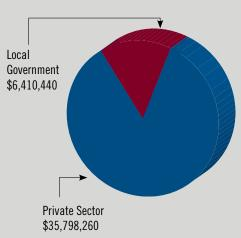
TOTAL JOBS EACH YEAR FY 2009-13



*Jobs retained were not tracked prior to fiscal year 2012.

MBDA CLIENT ASSISTANCE BY SECTOR

Contracts & Capital



MBDA CLIENT ASSISTANCE BY INDUSTRY

	VALUE OF TRANSACTIONS
Construction	\$ 6,410,440
Finance, Insurance & Real Estate	30,000,000
Retail Trade	2,360,000
Services	3,438,260

NEW YORK

FY 2013 PERFORMANCE AT-A-GLANCE





Manhattan MBDA Business Center

114 West 47th Street 19th Floor New York, NY 10036 Samira Cook-Gaines 202-393-8306 samira@dcwbc.org

South Bronx MBDA Business Center

555 Bergen Avenue 3rd Floor Bronx, NY 10455 Sharon Higgins 718-732-7540 shiggins@sobro.org

Williamsburg MBDA Business Center

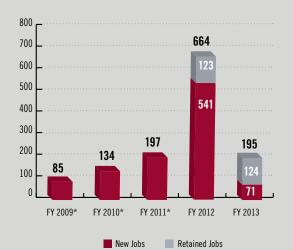
12 Heyward Street 2nd Floor Brooklyn, NY 11211 Yehuda Turner 718-522-5620, Ext. 307 yturner@odabdc.org

Contracts, capital transactions, and jobs created/retained are verified by MBDA headquarters staff. MBDA performance data is maintained in the Agency's CRM database and was retrieved for this report on December 17, 2013.

195

FY 2013 JOBS CREATED AND RETAINED

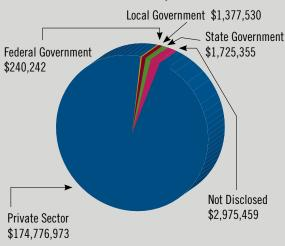
TOTAL JOBS EACH YEAR FY 2009-13



*Jobs retained were not tracked prior to FY 2012.

MBDA CLIENT ASSISTANCE BY SECTOR

Contracts & Capital



MBDA CLIENT ASSISTANCE BY INDUSTRY

VALUE OF

	TRANSACTIONS
Construction	\$ 40,197,711
Finance, Insurance & Real Estate	115,000,000
Manufacturing	25,860,056
Services	37,792

^{**}Center opened during the last month of FY 2013.

NORTH CAROLINA FY 2013 PERFORMANCE AT-A-GLANCE





	Total	Con	tracts	s &	Ca	pital	\$	3104,883	3,514
4									

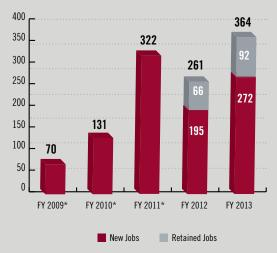
Total Jobs Created and Retained......364

\$104 MILLION

IN CONTRACTS AND CAPITAL

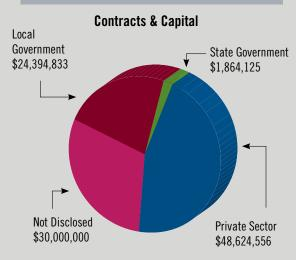
Raleigh MBDA Business Center 5800 Faringdon Place Raleigh, NC 27609 Dan Stafford 919-838-9950 clstafford@hcimed.com 364
FY 2013 JOBS CREATED AND RETAINED

TOTAL JOBS EACH YEAR FY 2009-13



*Jobs retained were not tracked prior to fiscal year 2012.

MBDA CLIENT ASSISTANCE BY SECTOR



MBDA CLIENT ASSISTANCE BY INDUSTRY

	VALUE OF TRANSACTIONS
Construction	\$ 69,129,800
Services	34,455,012
Transportation, Warehousing & Public Utilities	798,703
Wholesale Trade	500,000

NORTH DAKOTAFY 2013 PERFORMANCE AT-A-GLANCE





Total	Contracts	&	Capital	\$16,27	1,339
Total	Inhs Creat	٦٥.	l and Retained		109

\$16 MILLION

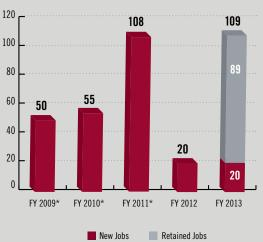
IN CONTRACTS AND CAPITAL

Bismarck MBDA Business Center

3315 University Drive
Building #61
Bismarck, ND 58504
Brek Maxon
701-255-3285, Ext. 1359
bmaxon@uttc.edu

109 FY 2013 JOBS CREATED AND RETAINED

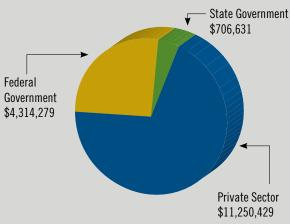
TOTAL JOBS EACH YEAR FY 2009-13



*Jobs retained were not tracked prior to fiscal year 2012.

MBDA CLIENT ASSISTANCE BY SECTOR

Contracts & Capital



MBDA CLIENT ASSISTANCE BY INDUSTRY

VALUE OF TRANSACTIONS

Construction \$ 16,271,339

OHIOFY 2013 PERFORMANCE AT-A-GLANCE





Total Contracts & Capital\$21,224,	579
------------------------------------	-----

Total Jobs Created and Retained......245

\$21 MILLION

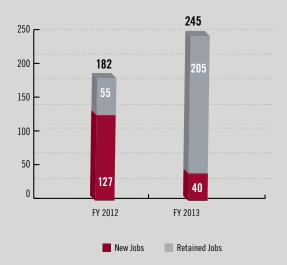
IN CONTRACTS AND CAPITAL

Cleveland MBDA Business Center

1240 Huron Road East Suite 300 Cleveland, OH 44115 Raland Hatchett 216-592-2253 rhatchett@clevelandmbdacenter.com **245**FY 2013 JOBS CREATED

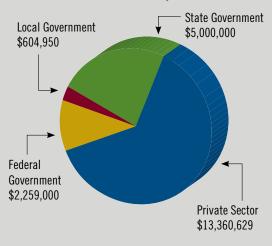
TOTAL JOBS EACH YEAR FY 2012-13

AND RETAINED



MBDA CLIENT ASSISTANCE BY SECTOR

Contracts & Capital



MBDA CLIENT ASSISTANCE BY INDUSTRY

_	VALUE OF Transactions
Construction	\$ 3,962,651
Finance, Insurance & Real Estate	46,385
Services	17,215,543

OKLAHOMAFY 2013 PERFORMANCE AT-A-GLANCE





	Fotal Contracts & Capital\$15,529,98	6
\$	Total Jobs Created and Retained4	7

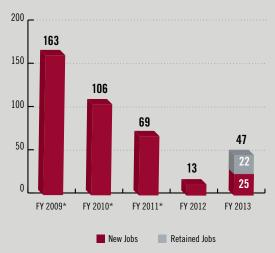
\$15 MILLION

IN CONTRACTS AND CAPITAL

Tulsa MBDA Business Center

3 Memorial Place Center 7615 East 63rd Place Suite 201 Tulsa, OK 74133 James Ray 918-994-4370 james@ruralenterprises.com

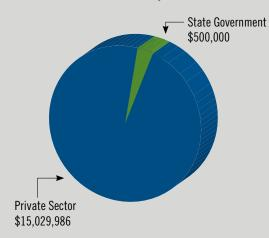
TOTAL JOBS EACH YEAR FY 2009-13



*Jobs retained were not tracked prior to fiscal year 2012.

MBDA CLIENT ASSISTANCE BY SECTOR

Contracts & Capital



MBDA CLIENT ASSISTANCE BY INDUSTRY

VALUE	Uŀ
TRANSACTIO	NS

Construction \$ 15,029,986 Manufacturing 500,000

PENNSYLVANIAFY 2013 PERFORMANCE AT-A-GLANCE





Total Contracts & Capital	.\$18,859,135
Total Jobs Created and Retained	135

\$18 MILLION

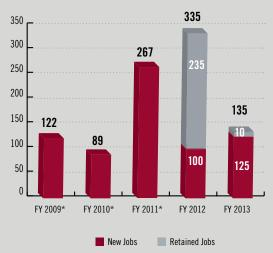
IN CONTRACTS AND CAPITAL

Philadelphia MBDA Business Center

4548 Market Street Philadelphia, PA 19139 James Sanders 215-895-4046 jsanders@mbc-pa.com

135 FY 2013 JOBS CREATED AND RETAINED

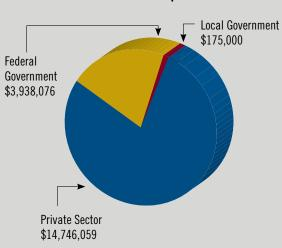
TOTAL JOBS EACH YEAR FY 2009-13



*Jobs retained were not tracked prior to fiscal year 2012.

MBDA CLIENT ASSISTANCE BY SECTOR

Contracts & Capital



MBDA CLIENT ASSISTANCE BY INDUSTRY

	VALUE OF TRANSACTIONS
Construction	\$ 17,109,959
Manufacturing	61,100
Services	988,076
Wholesale Trade	700,000

PUERTO RICO FY 2013 PERFORMANCE AT-A-GLANCE





	Total	Contra	cts & C	apital	\$ 374,878,642
<u> </u>	T			15.	475

Total Jobs Created and Retained......4/5

\$74 MILLION

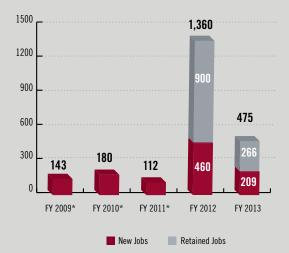
IN CONTRACTS AND CAPITAL

Puerto Rico MBDA Business Center

406 Capitan Espada Street Urb. El Vedado San Juan, PR 00918 Teresa Berrios 787-753-8484 tberrios@puertoricombdacenter.com

475 **FY 2013 JOBS CREATED** AND RETAINED

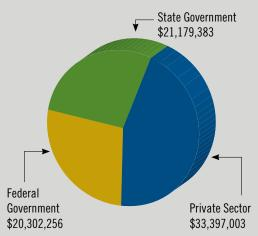
TOTAL JOBS EACH YEAR FY 2009-13



*Jobs retained were not tracked prior to fiscal year 2012.

MBDA CLIENT ASSISTANCE BY SECTOR

Contracts & Capital



MBDA CLIENT ASSISTANCE BY INDUSTRY

VALUE OF

	TRANSACTIONS
Construction	\$ 42,737,892
Manufacturing	215,821
Services	31,276,605
Wholesale Trade	648,324

SOUTH CAROLINAFY 2013 PERFORMANCE AT-A-GLANCE





Total	Contracts &	Capital		\$39,049	,599
Total	Jobs Created	d and Re	etained		304

\$39 MILLION

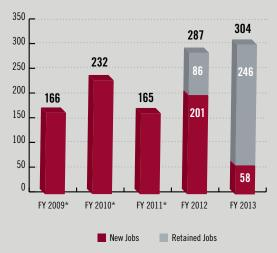
IN CONTRACTS AND CAPITAL

Columbia MBDA Business Center

Suite C
Columbia, SC 29201
Anita Nelan
803-779-4825
anelan@columbiambdacenter.com

304
FY 2013 JOBS CREATED AND RETAINED

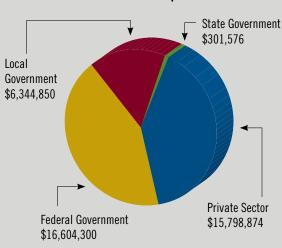
TOTAL JOBS EACH YEAR FY 2009-13



*Jobs retained were not tracked prior to fiscal year 2012.

MBDA CLIENT ASSISTANCE BY SECTOR

Contracts & Capital



MBDA CLIENT ASSISTANCE BY INDUSTRY

VALUE OF

	TRANSACTIONS
Construction	\$ 34,430,760
Finance, Insurance & Real Estate	291,944
Manufacturing	5,000
Services	4,018,973
Wholesale Trade	302,923

TENNESSEEFY 2013 PERFORMANCE AT-A-GLANCE





	Total	Contracts	&	Capital	\$40,	011,4	480
4							

Total Jobs Created and Retained......932

\$40 MILLION

IN CONTRACTS AND CAPITAL

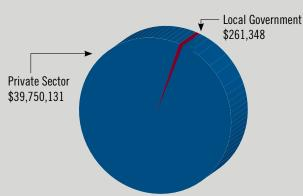
Memphis MBDA Business Center

158 Madison Avenue Suite 101 Memphis, TN 38103 Dino Hull 901-528-1432 dhull@mmbc-memphis.org 932

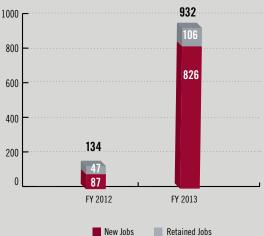
FY 2013 JOBS CREATED AND RETAINED

MBDA CLIENT ASSISTANCE BY SECTOR

Contracts & Capital



TOTAL JOBS EACH YEAR FY 2012-13



MBDA CLIENT ASSISTANCE BY INDUSTRY

VALUE OF

	TRANSACTIONS
Construction	\$ 17,947,790
Manufacturing	649,000
Services	15,144,767
Transportation, Warehousing & Public Utilities	9,269,922

TEXAS

FY 2013 PERFORMANCE AT-A-GLANCE





Total Contracts & Capital	\$301,110,426
Dallas	\$151,000,200
El Paso	
Houston**	N/A
San Antonio	\$83,826,834

Houston**......N/A

\$301 MILLION IN CONTRACTS AND CAPITAL

Dallas MBDA Business Center

8828 Stemmons Freeway Suite 550 Dallas, TX 75247 Michael Mora 214-920-2436 mike@mbdadallas.com

El Paso MBDA Business Center

2401 East Missouri Avenue El Paso, TX 79903 Terri Reed 915-351-6232 treed@elpasombdacenter.com

Houston MBDA Business Center

2302 Fannin Street Suite 165 Houston, TX 77002 Roger Harris 713-718-8950 roger.harris@hcss.edu

San Antonio MBDA Business Center

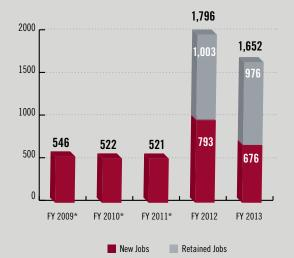
501 West Cesar E. Chavez Boulevard Suite 3.324B San Antonio, TX 78207 Orestes Hubbard 210-458-2480 orestes.hubbard@utsa.edu

Contracts, capital transactions, and jobs created/retained are verified by MBDA headquarters staff. MBDA performance data is maintained in the Agency's CRM database and was retrieved for this report on December 17, 2013.

1,652 **FY 2013 JOBS CREATED**

TOTAL JOBS EACH YEAR FY 2009-13

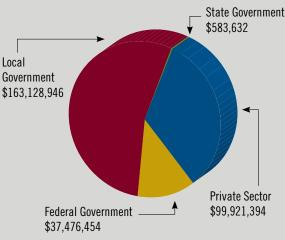
AND RETAINED



^{*}Jobs retained were not tracked prior to FY 2012.

MBDA CLIENT ASSISTANCE BY SECTOR

Contracts & Capital



MBDA CLIENT ASSISTANCE BY INDUSTRY

VALUE UF
TRANSACTIONS

Construction	\$ 207,049,373
Manufacturing	19,933,232
Retail Trade	230,000
Services	62,334,989
Wholesale Trade	11.562.832

^{**}Center opened during the last month of FY 2013.

WASHINGTON FY 2013 PERFORMANCE AT-A-GLANCE





Total	Contracts	&	Capital\$7	71,335,822	<u> </u>
Total	Inhe Croat	00	l and Ratainad	121	

\$71 MILLION

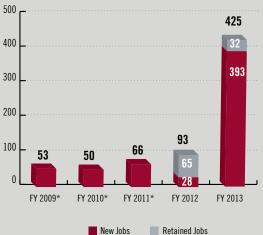
IN CONTRACTS AND CAPITAL

Seattle MBDA Business Center

1437 South Jackson Street Suite 320 Seattle, WA 98144 Victor Valdez 206-267-3131, Ext. 2 victorv@seattlembdacenter.com 425

FY 2013 JOBS CREATED AND RETAINED

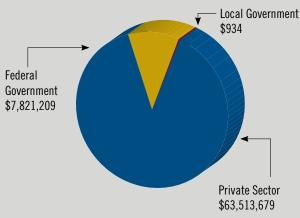
TOTAL JOBS EACH YEAR FY 2009-13



*Jobs retained were not tracked prior to fiscal year 2012.

MBDA CLIENT ASSISTANCE BY SECTOR

Contracts & Capital



MBDA CLIENT ASSISTANCE BY INDUSTRY

VALUE OF

	TRANSACTIONS
Construction	\$ 64,490,404
Manufacturing	174,584
Services	6,670,834